



IBM System x3550 M4

IBM Redbooks Product Guide

The IBM® System x3550 M4 server provides outstanding performance for your business-critical applications. Its energy-efficient design supports more cores, memory, and data capacity in a compact 1U package that is easy to service and manage. With more computing power per watt and the latest Intel Xeon processors, you can reduce costs while maintaining speed and availability.

Suggested use: database, virtualization, enterprise applications, collaboration/email, streaming media, web, HPC, and cloud applications.

Figure 1 shows the IBM System x3550 M4.



Figure 1. The IBM System x3550 M4

Did you know?

The x3550 M4 offers a flexible, scalable design and a simple upgrade path to eight HDDs plus an optical drive at the same time, and up to 768 GB of memory. The flexible onboard Ethernet solution provides four standard integrated Gigabit Ethernet ports and two optional embedded 10 Gb Ethernet ports without occupying PCle slots. Comprehensive systems management tools with the next-generation Integrated Management Module II (IMM2) make it easy to deploy, integrate, service, and manage.

Key features

The x3550 M4 is a cost- and density-balanced 1U, 2-socket business-critical server, offering improved performance and pay-as-you grow flexibility along with new features that improve server management capability. The powerful system is designed for your most important business applications and cloud deployments.

Combining balanced performance and flexibility, the x3550 M4 is a great choice for small and medium businesses and up to the large enterprise. It can provide outstanding uptime to keep business-critical applications and cloud deployments running safely. Ease-of-use and comprehensive systems management tools make it easy to deploy. Outstanding RAS and high-efficiency design improves your business environment and helps save operational costs.

Scalability and performance

The x3550 M4 offers numerous features to boost performance, improve scalability, and reduce costs:

- The Intel Xeon processor E5-2600 product family improves productivity by offering superior system performance with 8-core processors and up to 2.9 GHz core speeds, up to 20 MB of L3 cache, and up to two 8 GT/s QPI interconnect links.
- Up to two processors, 16 cores, and 32 threads maximize the concurrent execution of multithreaded applications.
- Intelligent and adaptive system performance with Intel Turbo Boost Technology 2.0 allows CPU cores
 to run at maximum speeds during peak workloads by temporarily going beyond processor TDP.
- Intel Hyper-Threading Technology boosts performance for multithreaded applications by enabling simultaneous multithreading within each processor core, up to two threads per core.
- Intel Virtualization Technology integrates hardware-level virtualization hooks that allow operating system vendors to better utilize the hardware for virtualization workloads.
- Intel Advanced Vector Extensions (AVT) significantly improve floating point performance for compute-intensive technical and scientific applications compared to Intel Xeon 5600 series processors.
- The 24 Load Reduced DIMMs (LRDIMMs) of 1333 MHz DDR3 ECC memory provide speed, high availability, and a memory capacity of up to 768 GB (running at 1066 MHz).
- The theoretical maximum memory bandwidth of the Intel Xeon processor E5 family is 51.6 GB/s, which is 60% more than in the previous generation of Intel Xeon processors.
- The use of solid-state drives (SSDs) instead of or along with traditional spinning drives (HDDs) can significantly improve I/O performance. An SSD can support up to 100 times more I/O operations per second (IOPS) than a typical HDD.
- The server has four integrated Gigabit Ethernet ports and two optional 10 Gb Ethernet ports with mezzanine cards that do not consume a PICe slot.
- The server offers PCI Express 3.0 I/O expansion capabilities that improve the theoretical maximum bandwidth by 60% (8 GT/s per link) compared to the previous generation of PCI Express 2.0.
- With Intel Integrated I/O Technology, the PCI Express 3.0 controller is integrated into the Intel Xeon processor E5 family. This helps to dramatically reduce I/O latency and increase overall system performance.

Availability and serviceability

The x3550 M4 provides many features to simplify serviceability and increase system uptime:

- The server offers memory mirroring and memory rank sparing for redundancy in the event of a non-correctable memory failure.
- Tool-less cover removal provides easy access to upgrades and serviceable parts, such as CPU, memory, and adapter cards.
- The server offers hot-swap drives supporting RAID redundancy for data protection and greater system uptime.
- The server has two redundant hot-swap power supplies and six dual-motor hot-swap N+N redundant fans to provide availability for business-critical applications.
- The power source-independent light path diagnostics panel and individual light path LEDs quickly lead the technician to failed (or failing) components. This simplifies servicing, speeds up problem resolution, and helps improve system availability.
- Predictive Failure Analysis (PFA) detects when system components (processors, VRMs, memory, hard disk drives, fans, and power supplies) operate outside of standard thresholds and generates proactive alerts in advance of possible failure, therefore increasing uptime.
- Solid-state drivers (SSDs) offer significantly better reliability than traditional mechanical HDDs for greater uptime.
- Built-in Integrated Management Module version 2 (IMM v2) continuously monitors system parameters, triggers alerts, and performs recovery actions in case of failure, to minimize downtime.
- Built-in diagnostics using Dynamic Systems Analysis (DSA) Preboot speeds up troubleshooting tasks to reduce service time.
- Three-year customer replaceable unit and onsite limited warranty, next business day 9x5. Optional service upgrades available.

Manageability and security

Powerful systems management features simplify local and remote management of the x3550 M4:

- The server includes an Integrated Management Module II (IMM2) to monitor server availability and perform remote management.
- An integrated industry-standard Unified Extensible Firmware Interface (UEFI) enables improved setup, configuration, and updates, and simplifies error handling.
- An integrated Trusted Platform Module (TPM) 1.2 support enables advanced cryptographic functionality such as digital signatures and remote attestation.
- There is industry-standard AES NI support for faster, stronger encryption.
- IBM Systems Director is included for proactive systems management. It offers comprehensive systems management tools that help to increase uptime, reduce costs and improve productivity through advanced server management capabilities.
- Intel Execute Disable Bit functionality can help prevent certain classes of malicious buffer overflow attacks when combined with a supporting operating system.
- Intel Trusted Execution Technology provides enhanced security through hardware-based resistance to malicious software attacks, allowing an application to run in its own isolated space protected from all other software running on a system.

Energy efficiency

The x3550 M4 offers the following energy-efficiency features to save energy, reduce operational costs, increase energy availability, and contribute to a green environment:

- Energy-efficient planar components help lower operational costs.
- High-efficiency 550 W and 750 W power supplies with 80 PLUS Platinum certification.
- The Intel Xeon processor E5-2600 product family offers significantly better performance over the previous generation, while fitting into the same thermal design power (TDP) limits.
- Intel Intelligent Power Capability powers individual processor elements on and off as needed, to reduce power draw.
- Low-voltage Intel Xeon processors draw less energy to satisfy the demands of power and thermally constrained data centers and telecommunication environments.
- Low-voltage 1.35 V DDR3 memory RDIMMs consume 15% less energy compared to 1.5 V DDR3 RDIMMs.
- Solid-state drives (SSDs) consume as much as 80% less power than traditional spinning 2.5-inch HDDs.
- The server uses hexagonal ventilation holes, a part of IBM Calibrated Vectored Cooling[™] technology. Hexagonal holes can be grouped more densely than round holes, providing more efficient airflow through the system.
- IBM Systems Director Active Energy Manager[™] provides advanced data center power notification and management to help achieve lower heat output and reduced cooling needs.

Locations of key components and connectors

Figure 2 shows the front of the server.




Figure 2. Front view of the IBM System x3550 M4

Figure 3 shows the rear of the server.

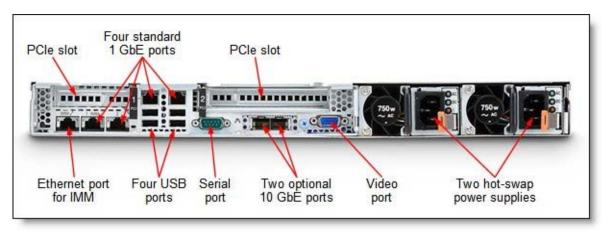


Figure 3. Rear view of the IBM System x3550 M4

Figure 4 shows the locations of key components inside the server.




Figure 4. Inside view of the IBM System x3550 M4

Standard specifications

The following table lists the standard specifications.

Table 1. Standard specifications (part 1)

Components	Specification
Form factor	1U Rack.
Processor	Up to two Intel Xeon processor E5-2600 product family CPUs with eight cores (up to 2.9 GHz) or six cores (up to 2.9 GHz) or quad-cores (up to 3.3 GHz). Two QPI links up to 8.0 GT/s each. Up to 1600 MHz memory speed. Up to 20 MB L3 cache.
Chipset	Intel C604
Memory	Up to 24 DIMM sockets (12 DIMMs per processor). RDIMMs, UDIMMs and LR-DIMMs (Load Reduced DIMMs) supported but memory types cannot be intermixed. Memory DIMM speeds up to 1600 MHz.
Memory maximums	With RDIMMs: Up to 384 GB with 24x 16 GB RDIMMs and two processors With UDIMMs: Up to 64 GB with 16x 4 GB UDIMMs and two processors With LRDIMMs: Up to 768 GB with 24x 32 GB LRDIMMs and two processors
Memory protection	ECC, memory mirroring, and memory sparing.
Disk drive bays	Up to eight 2.5" hot-swap SAS/SATA HDDs, or up to three 3.5" hot-swap SAS/SATA HDDs, or up to three 3.5" Simple Swap SATA HDDs.
Maximum internal storage	Up to 7.2 TB with 900 GB 2.5" SAS HDDs, or up to 8 TB with 1 TB 2.5" NL SAS/SATA HDDs, or up to 9 TB with 3 TB 3.5" NL SAS/SATA HDDs. Intermix of SAS/SATA is supported.
RAID support	RAID 0, 1, 10 with H1110, M1115 or M5110. Optional upgrades to RAID 5, 50 available for M1115. Optional upgrades to RAID 5, 50 are available (zero-cache; 512 MB battery-backed cache; 512 MB or 1 GB flash-backed cache) for M5110. Optional upgrade to RAID 6. 60 are available for M5110 with caches.
Optical drive bays	One, optional, for models with 2.5" drives. Support for DVD-ROM or Multiburner.
Tape drive bays	None.
Network interfaces	Four integrated Gigabit Ethernet 1000BASE-T ports (RJ-45); two integrated 10 Gb Ethernet ports (10GBASE-T RJ-45 or 10GBASE-SR SFP+ based) on optional 10 Gb Ethernet mezzanine card (does not consume a PCIe slot).
PCI Expansion slots	Two slots, depending on the riser cards installed. The slots are as follows (all PCle slots are PCle 3.0, all PCl-X slots are 64 bit/133 MHz): • Slot 1: PCle x16; low profile, half-length • Slot 2: PCle x8, opt. PCl-X or PCle x16; full-height/length (req. 2nd CPU) Additional dedicated slot for ServeRAID adapter.
Ports	Two USB 2.0 (three USB 2.0 for 3.5" HDD models) and one DB-15 video on front. Four USB 2.0, one DB-15 video, one DB-9 serial, one RJ-45 systems management, four RJ-45 GbE network ports, two optional RJ-45 or SFP+ 10 GbE network ports on rear. One internal USB ports (for embedded hypervisor).
Cooling	IBM Calibrated Vectored Cooling™ with up to six N+N redundant hot-swap fans (four standard, additional two with second processor); each fan has two motors.
Power supply	Up to two redundant hot-swap 550 W ac or 750 W ac power supplies (80+ Platinum certification).
Hot-swap parts	Hard drives, power supplies, fans.

Table 1. Standard specifications (part 2)

Components	Specification
Systems management	UEFI, IBM Integrated Management Module 2 (IMM2), Predictive Failure Analysis, Light Path Diagnostics, Automatic Server Restart, IBM Systems Director and IBM Systems Director Active Energy Manager™, IBM ServerGuide. Optional IMM Advanced FOD Upgrade for remote presence (graphics, keyboard and mouse, virtual media).
Security features	Power-on password, administrator's password, Trusted Platform Module (TPM).
Video	Matrox G200eR2 with 16 MB memory integrated into the IMM2. Maximum resolution is 1600x1200 at 75 Hz with 16 M colors.
Operating systems supported	Microsoft Windows Server 2008 R2 and 2008, Red Hat Enterprise Linux 5 and 6, SUSE Linux Enterprise Server 10 and 11, VMware ESX 4.1 and VMware ESXi 4.1 embedded hypervisor, VMware vSphere 5.
Limited warranty	Three-year customer-replaceable unit and onsite limited warranty with 9x5/NBD.
Service and support	Optional service upgrades are available through IBM ServicePacs®: 4-hour or 2-hour response time, 8 hours fix time, one-year or two-year warranty extension, remote technical support for IBM hardware and selected IBM and third-party (Microsoft, Linux, VMware) software.
Dimensions	Height: 43 mm (1.7 in), width: 429 mm (16.9 in), depth: 734 mm (28.9 in)
Weight	Minimum configuration: 12.7 kg (28 lb), maximum: 15.9 kg (35.1 lb)

The x3550 M4 servers are shipped with the following items:

- Statement of Limited Warranty
- Important Notices
- Rack Installation Instructions
- Documentation CD containing Installation and User's Guide
- IBM Systems Director 6.3 Base for x86 DVD-ROM
- IBM System x Gen-III Slides Kit
- IBM System x Gen-III Cable Management Arm (CMA)
- 2.8 m C13-C14 power cord (one for models with one power supply and two for models with two power supplies)

Standard models

The following table lists the standard models.

Table 2. Standard models

Model	Intel Xeon Processors† (2 maximum)	Memory	RAID	Disk bays	Disks	GbE	Optical	Power	
Models and	Models announced March 2012								
7914-A2x	1x E5-2603 4C 1.8GHz 10MB 1066MHz 80W	1x 4 GB	H1110	4x 2.5" HS/8	Open	4	Open	1x 550W	
7914-B2x	1x E5-2609 4C 2.4GHz 10MB 1066MHz 80W	1x 4 GB	M1115	4x 2.5" HS/8	Open	4	Open	1x 550W	
7914-C2x	1x E5-2620 6C 2.0GHz 15MB 1333MHz 95W	1x 8 GB	M1115	4x 2.5" HS/8	Open	4	Open	1x 550W	
7914-C4x	1x E5-2620 6C 2.0GHz 15MB 1333MHz 95W	1x 8 GB	H1110	3x 3.5" HS/6	Open	4	None	1x 550W	
7914-D2x	1x E5-2630 6C 2.3GHz 15MB 1333MHz 95W	1x 8 GB	M5110 512MB (f)	4x 2.5" HS/8	Open	4	Open	1x 550W	
7914-F2x	1x E5-2640 6C 2.5GHz 15MB 1333MHz 95W	1x 8 GB	M5110 512MB (f)	4x 2.5" HS/8	Open	4	Open	1x 550W	
7914-G2x	1x E5-2650 8C 2.0GHz 20MB 1600MHz 95W	1x 8 GB	M5110 1GB (f)	4x 2.5" HS/8	Open	4	Open	1x 550W	
7914-52x	1x E5-2650L 8C 1.8GHz 20MB 1600MHz 70W	1x 8 GB	M5110 1GB (f)	4x 2.5" HS/8	Open	4	Open	1x 550W	
7914-H2x	1x E5-2660 8C 2.2GHz 20MB 1600MHz 95W	1x 8 GB	M5110 1GB (f)	4x 2.5" HS/8	Open	4	Open	1x 550W	
7914-62x	1x E5-2665 8C 2.4GHz 20MB 1600MHz 115W	1x 8 GB	M5110 1GB (f)	4x 2.5" HS/8	Open	4	Open	1x 550W	
7914-J2x	1x E5-2670 8C 2.6GHz 20MB 1600MHz 115W	1x 8 GB	M5110 1GB (f)	4x 2.5" HS/8	Open	4	Open	1x 550W	
7914-L2x	1x E5-2680 8C 2.7GHz 20MB 1600MHz 130W	1x 8 GB	M5110 1GB (f)	4x 2.5" HS/8	Open	4	Open	1x 750W	

[†] Processor detail: Processor quantity and model, core speed, number of cores, L3 cache, memory speed. (f) The integrated ServeRAID M5110 RAID controller in this model includes flash-backed cache.

Refer to the Specifications section for information about standard features of the server.

Processor options

The x3550 M4 supports the processor options listed in the following table. The server supports up to two processors. This table shows which server models have each processor standard. If there is no corresponding *where used* model for a particular processor, then this processor is only available through CTO.

Table 3. Processor options

Part number*	Description	Standard models where used					
Intel Xeon proce	Intel Xeon processor E5-2600 product family						
69Y5672	Intel Xeon Processor E5-2603 4C 1.8GHz 10MB 1066MHz 80W	A2x					
69Y5674	Intel Xeon Processor E5-2609 4C 2.4GHz 10MB 1066MHz 80W	B2x					
69Y5675	Intel Xeon Processor E5-2620 6C 2.0GHz 15MB 1333MHz 95W	C2x, C4x					
69Y5676	Intel Xeon Processor E5-2630 6C 2.3GHz 15MB 1333MHz 95W	D2x					
94Y7464	Intel Xeon Processor E5-2630L 6C 2.0GHz 15MB 1333MHz 60W	-					
94Y7546	Intel Xeon Processor E5-2637 2C 3.0GHz 5MB 1600MHz 80W	-					
69Y5677	Intel Xeon Processor E5-2640 6C 2.5GHz 15MB 1333MHz 95W	F2x					
94Y7465	Intel Xeon Processor E5-2643 4C 3.3GHz 10MB 1600MHz 130W	-					
69Y5678	Intel Xeon Processor E5-2650 8C 2.0GHz 20MB 1600MHz 95W	G2x					
69Y5685	Intel Xeon Processor E5-2650L 8C 1.8GHz 20MB 1600MHz 70W	52x					
69Y5679	Intel Xeon Processor E5-2660 8C 2.2GHz 20MB 1600MHz 95W	H2x					
94Y7547	Intel Xeon Processor E5-2665 8C 2.4GHz 20MB 1600MHz 115W	62x					
69Y5682	Intel Xeon Processor E5-2667 6C 2.9GHz 15MB 1600MHz 130W	-					
94Y7463	Intel Xeon Processor E5-2670 8C 2.6GHz 20MB 1600MHz 115W	J2x					
69Y5680	Intel Xeon Processor E5-2680 8C 2.7GHz 20MB 1600MHz 130W	L2x					
94Y7545	Intel Xeon Processor E5-2690 8C 2.9GHz 20MB 1600MHz 135W	-					

^{*}Note: The option for the second processor includes two additional system fans.

Memory options

IBM DDR3 memory is compatibility tested and tuned for optimal IBM System x® performance and throughput. IBM memory specifications are integrated into the light path diagnostics for immediate system performance feedback and optimum system uptime. From a service and support standpoint, IBM memory automatically assumes the IBM system warranty, and IBM provides service and support worldwide. The IBM System x3550 M4 supports DDR3 memory. The server supports up to 12 DIMMs when one processor is installed, and up to 24 DIMMs when two processors are installed. Each processor has four memory channels, and there are three DIMMs per channel. The following rules apply when selecting the memory configuration:

- Mixing different types of memory (UDIMMs, RDIMMs, and LRDIMMs) is not supported.
- Mixing 1.5 V and 1.35 V DIMMs in the same server is supported; in such cases, all DIMMs operate at 1.5 V
- The maximum number of ranks supported per one channel is eight (with the exception of Load Reduced DIMMs, where more than eight ranks are supported because one quad-rank LRDIMM provides the same electrical load on a memory bus as a single-rank RDIMM).
- The maximum quantity of DIMMs that can be installed in server depends on number of CPUs, DIMM type, rank, and operating voltage as shown in the "Max. quantity" row in Table 4.
- All DIMMs in all CPU memory channels operate at the same speed, which is determined as the lowest value of:
 - The memory speed supported by the specific CPU.
 - The lowest of maximum operating speeds for the selected memory configuration that depends on rated speed, operating voltage, and quantity of DIMMs per channel, as shown under "Maximum operating speed" section in Table 4.

Table 4. Maximum memory speeds

Specification	UDIMM	5	RDIMMs	5							LRDIMM	s
Rank	Dual ran	ık	Single ra	ank		Dual ran	k		Quad rank		Quad rank	
Rated speed	1333 MF	Ηz	1333 MF	łz	1600 MHz	1333 MF	lz	1600 MHz	1066 MHz		1333 MHz	
Rated voltage	1.35 V		1.35 V		1.5 V	1.35 V		1.5 V	1.35 V		1.35 V	
Operating voltage	1.35 V	1.5 V	1.35 V	1.5 V	1.5 V	1.35 V	1.5 V	1.5 V	1.35 V	1.5 V	1.35 V	1.5 V
Max quantity*	16	16	16	24	24	16	24	24	16	16	24	24
Largest DIMM	4 GB	16 GB	16 GB	8 GB	8 GB	8 GB	32 GB	32 GB				
Max memory capacity	64 GB	64 GB	64 GB	96 GB	96 GB	256 GB	384 GB	192 GB	128 GB	128 GB	768 GB	768 GB
Max memory at max speed	32 GB	64 GB	64 GB	64 GB	64 GB	256 GB	256 GB	128 GB	128 GB	64 GB	256 GB	512 GB
Maximum operat	ing speed	(MHz)										
1 DIMMs per channel	1333 MHz	1333 MHz	1333 MHz	1333 MHz	1600 MHz	1333 MHz	1333 MHz	1600 MHz	800 MHz	1066 MHz	1333 MHz	1333 MHz
2 DIMMs per channel	1066 MHz	1333 MHz	1333 MHz	1333 MHz	1600 MHz	1333 MHz	1333 MHz	1600 MHz	800 MHz	800 MHz	1066 MHz	1333 MHz
3 DIMMs per channel	NS**	NS**	NS**	1066 MHz	1066 MHz	NS**	1066 MHz	1066 MHz	NS**	NS**	1066 MHz	1066 MHz

^{*} Maximum quantity supported is shown for two processors installed. When one processor installed the maximum quantity supported is a half of shown.

^{**} NS = Not Supported

The following memory protection technologies are supported:

- ECC
- Memory mirroring
- Memory sparing

If memory mirroring is used, then DIMMs must be installed in pairs (a minimum of one pair per each CPU), and both DIMMs in a pair must be identical in type and size. If Memory Sparing is used then DIMMs must be installed in sets of three, and all DIMMs in the same set must be identical in type and size.

The following table lists memory options available for the x3550 M4 server.

Table 5. Memory options

Part number	Description	Maximum quantity supported	Standard models where used					
UDIMMs	UDIMMs							
49Y1404	4 GB (1x 4 GB, 2Rx8, 1.35 V) PC3L-10600 CL9 ECC 1333 MHz LP UDIMM	16 (8 per CPU)	-					
RDIMMs								
49Y1405	2 GB (1x 2 GB, 1Rx8, 1.35 V) PC3L-10600 CL9 ECC DDR3 1333 MHz LP RDIMM	24 (12 per CPU)	-					
49Y1406	4 GB (1x 4 GB, 1Rx4, 1.35 V) PC3L-10600 CL9 ECC DDR3 1333 MHz LP RDIMM	24 (12 per CPU)	A2x, B2x					
49Y1559	4 GB (1x 4 GB, 1Rx4, 1.5 V) PC3-12800 CL11 ECC DDR3 1600 MHz LP RDIMM	24 (12 per CPU)	-					
49Y1407	4 GB (1x 4 GB, 2Rx8, 1.35 V) PC3L-10600 CL9 ECC DDR3 1333 MHz LP RDIMM	24 (12 per CPU)	-					
90Y3178	4 GB (1x 4 GB, 2Rx8, 1.5 V) PC3-12800 CL11 ECC DDR3 1600 MHz LP RDIMM	24 (12 per CPU)	-					
49Y1397	8 GB (1x 8 GB, 2Rx4, 1.35 V) PC3L-10600 CL9 ECC 1333 MHz LP RDIMM	24 (12 per CPU)	C2x, C4x, D2x, F2x					
90Y3109	8 GB (1x 8 GB, 2Rx4, 1.5 V) PC3-12800 CL11 ECC DDR3 1600 MHz LP RDIMM	24 (12 per CPU)	52x, 62x, G2x, H2x, J2x, L2x					
49Y1399	8 GB (1x 8 GB, 4Rx8, 1.35 V) PC3L-8500 CL7 ECC DDR3 1066 MHz LP RDIMM	16 (8 per CPU)	-					
49Y1563	16 GB (1x 16 GB, 2Rx4, 1.35 V) PC3L-10600 CL9 ECC DDR3 1333 MHz LP RDIMM	24 (12 per CPU)	-					
LRDIMMs								
90Y3105	32 GB (1x 32 GB, 4Rx4, 1.35 V) PC3L-10600 CL9 ECC DDR3 1333 MHz LP LRDIMM	24 (12 per CPU)	-					

Internal disk storage options

IBM System x3550 M4 server supports the following internal storage configurations:

- Eight 2.5" Slim-SFF SAS/SATA hot-swap hard drive bays
- Four 2.5" Slim-SFF SAS/SATA hot-swap hard drive bays
- Three 3.5" hot-swap SAS/SATA hard drive bays
- Three 3.5" Simple Swap SATA hard drive bays (only available in CTO)

Figure 5 shows the first three of these configurations.



Figure 5. Internal drive configurations

Backplanes

All standard models, except C4x, ship with four 2.5" Slim-SFF SAS/SATA hot-swap hard drive bays. Model C4x ships with three 3.5" SAS/SATA hot-swap hard drive bays. The following table shows the internal storage expansion options available for the x3550 M4 server.

Table 6. Internal storage expansion options

Part number	Name	Maximum quantity supported
81Y6657	x3550 M4 plus 4x 2.5" HDD Assembly Kit	1

Option 81Y6657 upgrades models with four hot-swap HDD bays to eight hot-swap HDD bays. Model A2x requires H1110 to be replaced by M1115 or M5110 to support eight HDDs. An optical drive can be installed internally when this option is used.

RAID controllers

The following table lists the RAID controllers and the additional options used for the internal disk storage of the x3550 M4 server.

Table 7. RAID controllers for internal storage

Part number	Description	Max quantity supported	Standard models where used
81Y4492	ServeRAID H1110 SAS/SATA Controller for IBM System x	1	A2x, C4x
81Y4448	ServeRAID M1115 SAS/SATA Controller for IBM System x	1	B2x, C2x
81Y4542	ServeRAID M1100 Series Zero Cache/RAID 5 Upgrade for IBM System x	1	-
81Y4481	ServeRAID M5110 SAS/SATA Controller for IBM System x	1	D2x, F2x, G2x, 52x, H2x, 62x, J2x, L2x
81Y4544	ServeRAID M5100 Series Zero Cache/RAID 5 Upgrade for IBM System x	1	-
81Y4484	ServeRAID M5100 Series 512MB Cache/RAID 5 Upgrade for IBM System x	1	-
81Y4487	ServeRAID M5100 Series 512MB Flash/RAID 5 Upgrade for IBM System x	1	D2x, F2x
81Y4559	ServeRAID M5100 Series 1GB Flash/RAID 5 Upgrade for IBM System x	1	G2x, H2x, J2x, L2x, 52x, 62x
81Y4508	ServeRAID M5100 Series Battery Kit for IBM System x	1*	-
81Y4546	ServeRAID M5100 Series RAID 6 Upgrade for IBM System x	1†	-

^{*} The ServeRAID M5100 Series Battery Kit (81Y4508) is only supported with ServeRAID M5100 Series 512MB Cache/RAID 5 Upgrade (81Y4484).

The RAID controller is installed into a dedicated PCIe slot.

The ServeRAID H1110 adapter has the following specifications:

- Four internal 6 Gbps SAS/SATA ports
- One x4 mini-SAS internal connector (SFF-8087)
- 6 Gbps throughput per port
- Based on LSI SAS2004 6 Gbps RAID on Chip (ROC) controller
- PCIe x4 Gen 3 host interface
- Supports RAID 0, 1, 1E, and 10
- Connects to up to four SAS or SATA drives

[†] The ServeRAID M5100 Series RAID 6 Upgrade (81Y4546) requires RAID 5 Upgrade with caches (81Y4484, 81Y4487, or 81Y4559 only).

The ServeRAID M1115 SAS/SATA Controller has the following specifications:

- Eight internal 6 Gbps SAS/SATA ports
- Two x4 mini-SAS internal connectors (SFF-8087)
- Supports RAID levels 0, 1, and 10
- Supports RAID levels 5 and 50 with optional M1100 Series RAID 5 upgrades
- 6 Gbps throughput per port
- PCle x8 Gen 3 host interface
- Based on the LSI SAS2008 6 Gbps ROC controller

The ServeRAID M5110 SAS/SATA Controller has the following specifications:

- Eight internal 6 Gbps SAS/SATA ports
- Two x4 mini-SAS internal connectors (SFF-8087)
- Supports RAID levels 0, 1, and 10
- Supports RAID levels 5 and 50 with optional M5100 Series RAID 5 upgrades
- Supports RAID 6 and 60 with the optional M5100 Series RAID 6 Upgrade
- Supports 512 MB battery-backed cache or 512 MB or 1 TB flash-backed cache
- 6 Gbps throughput per port
- PCle x8 Gen 3 host interface
- Based on the LSI SAS2208 6 Gbps ROC controller

Drive options for internal storage

The following table lists hard drive options for internal disk storage of the x3550 M4 server.

Table 8. Disk drive options for internal disk storage

Part number	Description	Maximum quantity supported						
2.5" NL SATA Hot-Swap HDDs								
81Y9722	IBM 250GB 7.2K 6Gbps NL SATA 2.5" SFF HS HDD	8						
81Y9726	IBM 500GB 7.2K 6Gbps NL SATA 2.5" SFF HS HDD	8						
81Y9730	IBM 1TB 7.2K 6Gbps NL SATA 2.5" SFF HS HDD	8						
2.5" NL SAS Hot	t-Swap HDDs							
90Y8953	IBM 500GB 7.2K 6Gbps NL SAS 2.5" SFF G2HS HDD	8						
81Y9690	IBM 1TB 7.2K 6Gbps NL SAS 2.5" SFF HS HDD	8						
2.5" SAS Hot-Sw	vap HDDs							
90Y8926	IBM 146GB 15K 6Gbps SAS 2.5" SFF G2HS HDD	8						
90Y8877	IBM 300GB 10K 6Gbps SAS 2.5" SFF G2HS HDD	8						
81Y9670	IBM 300GB 15K 6Gbps SAS 2.5" SFF HS HDD	8						
90Y8872	IBM 600GB 10K 6Gbps SAS 2.5" SFF G2HS HDD	8						
81Y9650	IBM 900GB 10K 6Gbps SAS 2.5" SFF HS HDD	8						
3.5" NL SAS Hot	t-Swap HDDs							
90Y8567	IBM 1TB 7.2K 6Gbps NL SAS 3.5" G2HS HDD	3						
90Y8572	IBM 2TB 7.2K 6Gbps NL SAS 3.5" G2HS HDD	3						
90Y8577	IBM 3TB 7.2K 6Gbps NL SAS 3.5" G2HS HDD	3						
3.5" NL SATA H	ot-swap HDDs							
81Y9786	IBM 500GB 7.2K 6Gbps NL SATA 3.5" G2HS HDD	3						
81Y9790	IBM 1TB 7.2K 6Gbps NL SATA 3.5" G2HS HDD	3						
81Y9794	IBM 2TB 7.2K 6Gbps NL SATA 3.5" G2HS HDD	3						
81Y9798	IBM 3TB 7.2K 6Gbps NL SATA 3.5" G2HS HDD	3						
3.5" NL SATA Si	imple-Swap HDDs*							
81Y9802	IBM 500GB 7.2K 6Gbps NL SATA 3.5" G2SS HDD	3						
81Y9806	IBM 1TB 7.2K 6Gbps NL SATA 3.5" G2SS HDD	3						
81Y9810	IBM 2TB 7.2K 6Gbps NL SATA 3.5" G2SS HDD	3						
81Y9814	IBM 3TB 7.2K 6Gbps NL SATA 3.5" G2SS HDD	3						

^{*} These drives are for use in a configuration that is only available through special bid or the Configure To Order (CTO) process.

Internal backup units

The server does not support internal tape drive options or other internal backup units.

Optical drives

The server supports the optical drive options listed in the following table. Server models with 3.5" HDDs do not support internal optical drive; they provide a third USB port on the front for an external optical drive.

Table 9. Optical drives

Part number	Description	Maximum quantity supported	Standard models where used
46M0901	IBM UltraSlim Enhanced SATA DVD-ROM	1	-
46M0902	UltraSlim Enhanced SATA Multi-Burner	1	-

IBM UltraSlim Enhanced SATA DVD-ROM (part number 46M0901) supports the following media and speeds for reading:

- CD-ROM 24X
- CD-DA (DAE) 20X
- CD-R 24X
- CD-RW 24X
- DVD-ROM (single layer) 8X
- DVD-ROM (dual layer) 8X
- DVD-R (4.7 GB) 6X
- DVD-R DL 4X
- DVD+R 6X
- DVD+R DL 4X
- DVD-RW (4.7 GB) 4X
- DVD+RW 4X
- DVD-RAM (4.7/9.4 GB) 4X

IBM UltraSlim Enhanced SATA Multi-Burner (46M0902) supports the same media and speeds for reading as DVD-ROM (46M0901). This drive also supports the following media and speeds for writing:

- CD-R 24X
- CD-RW 4X
- High Speed CD-RW 10X
- Ultra Speed CD-RW 16X
- Ultra Speed Plus CD-RW 16X
- DVD-R 8X
- DVD-R DL 6X
- DVD+R 8X
- DVD+R DL 6X
- DVD-RW 6X
- DVD+RW 8X
- DVD-RAM 5X

I/O expansion options

The server supports two PCI slots with different riser cards installed into two riser sockets on the system planar (one riser socket supports the installation of one riser card). The slot form factors are as follows:

- Slot 1: PCle x16; low profile, half-length
- Slot 2: PCle x16, PCle x8, or PCl-X; full-height, half-length (requires second processor to be installed)

Riser 1 supplies slot 1, and riser 2 supplies slot 2. Standard models have two riser cards installed that provide one PCle x16 Gen 3 slot and one PCle x8 Gen 3 slot.

You can replace the second riser card with one of the following (or configure one of these riser cards instead of the second riser card using special bid or CTO), provided a second processor is also installed:

- A riser with one PCle x16 Gen 3 slot
- A riser with one PCle x8 Gen 3 slot
- A riser with one PCI-X 64 bit/133 MHz slot

The following table lists the PCI riser card options.

Table 10. PCI riser card options

Part number	Description	Maximum quantity supported
69Y5670	x3550 M4 PCIe Gen-III Riser Card (1 x8 FH/HL Slot)	1
69Y5671	x3550 M4 PCIe Gen-III Riser Card (1 x16 FH/HL Slot)	1
69Y5669	x3550 M4 PCI-X Riser Card (1 PCIX FH/HL Slot)	1

Network adapters

The x3550 M4 supports four integrated Gigabit Ethernet ports.

Integrated NICs have the following features:

- An Intel I350AM4 chip
- Four GbE ports
- TCP Offload Engine (TOE) support
- Wake on LAN support
- 802.1Q VLAN tagging support
- NIC Teaming (load balancing and failover)

Optionally, two 10 Gb Ethernet ports can be added by installing the a dual-port 10 Gb Ethernet mezzanine card as listed in the following table. Mezzanine cards use a dedicated connector on the system board and do not consume a PCI expansion slot.

The following table lists additional supported network adapters.

Table 11. Network adapters

Part number	Description	Maximum quantity supported					
10 Gb Ethernet (f	10 Gb Ethernet (Mezzanine Card - does not consume a PCI expansion slot)						
90Y6456	Emulex Dual Port 10GbE SFP+ Embedded VFA III for IBM System x	1*					
10 Gb Ethernet							
49Y7910	Broadcom NetXtreme II Dual Port 10GBase-T Adapter for IBM System x	2					
49Y7960	Intel X520-DA2 Dual Port 10GbE SFP+ Adapter for IBM System x	2					
81Y9990	Mellanox ConnectX-2 Dual Port 10GbE Adapter for IBM System x	2					
Converged Netwo	ork Adapters (CNAs)						
42C1800	QLogic 10 Gb Dual Port CNA for IBM System x	2*					
42C1820	Brocade 10 Gb Dual-port CNA for IBM System x	2*					
Gigabit Ethernet							
39Y6066	NetXtreme II 1000 Express Ethernet Adapter	2					
42C1780	NetXtreme II 1000 Express Dual Port Ethernet Adapter	2					
49Y4220	NetXtreme II 1000 Express Quad Port Ethernet Adapter	2					
42C1750	PRO/1000 PF Server Adapter by Intel	2					
49Y4230	Intel Ethernet Dual Port Server Adapter I340-T2 for IBM System x	2					
49Y4240	Intel Ethernet Quad Port Server Adapter I340-T4 for IBM System x	2					
90Y9352	Broadcom NetXtreme I Quad Port GbE Adapter for IBM System x	2					
90Y9370	Broadcom NetXtreme I Dual Port GbE Adapter for IBM System x	2					

^{*} Note: Converged Network Adapters require SFP+ optical transceivers or DAC cables that must be purchased separately.

Storage host bus adapters

The following table lists storage HBAs supported by the x3550 M4 server.

Table 12. Storage adapters

Part number	Description	Maximum quantity supported
Fibre Channel	•	
59Y1987	Brocade 4 Gb FC Single-port HBA for IBM System x	2
59Y1993	Brocade 4 Gb FC Dual-port HBA for IBM System x	2
39R6525	QLogic 4 Gb FC Single-Port PCle HBA for IBM System x	2
39R6527	QLogic 4 Gb FC Dual-Port PCle HBA for IBM System x	2
42C2069	Emulex 4 Gbps FC Single-Port PCI-e HBA for IBM System x	2
42C2071	Emulex 4 Gbps FC Dual-Port PCI-e HBA for IBM System x	2
42D0485	Emulex 8 Gb FC Single-port HBA for IBM System x	2
42D0494	Emulex 8 Gb FC Dual-port HBA for IBM System x	2
42D0501	QLogic 8 Gb FC Single-port HBA for IBM System x	2
42D0510	QLogic 8 Gb FC Dual-port HBA for IBM System x	2
46M6049	Brocade 8 Gb FC Single-port HBA for IBM System x	2
46M6050	Brocade 8 Gb FC Dual-port HBA for IBM System x	2
SAS		
46M0907	IBM 6 Gb SAS HBA Controller	2

PCIe SSD adapters

Currently, the server does not support High IOPS SSD adapters.

Power supplies

The server supports up to two redundant power supplies, providing N+N redundancy. Standard models come with one or two power supplies (model dependent). The following table lists the power supplies. An AC power supply ships standard with one 2.8 m C13 - C14 power cord.

Table 13. Power supplies

Part number	Description	Max quantity supported	Standard models where used
94Y6668	IBM System x 550W High Efficiency Platinum AC Power Supply	2	A2x, B2x, C2x, C4x, D2x, F2x, G2x, H2x, J2x, 52x, 62x
94Y6669	IBM System x 750W High Efficiency Platinum AC Power Supply	2	L2x

Integrated virtualization

The server supports VMware ESXi installed on a USB memory key. The key is installed in a USB socket inside the server. The following table lists the virtualization options.

Table 14. Virtualization options

Part number	Description	Maximum quantity supported
41Y8298	IBM Blank USB Memory Key for VMware ESXi Downloads	1
41Y8300	IBM USB Memory Key for VMware vSphere 5.0	1

Remote management

The server contains IBM Integrated Management Module II (IMM2), which provides advanced service-processor control, monitoring, and an alerting function. If an environmental condition exceeds a threshold or if a system component fails, the IMM lights LEDs to help you diagnose the problem, records the error in the event log, and alerts you to the problem. Optionally, the IMM also provides a virtual presence capability for remote server management capabilities.

The IMM provides remote server management through industry-standard interfaces:

- Intelligent Platform Management Interface (IPMI) Version 2.0
- Simple Network Management Protocol (SNMP) Version 3
- Common Information Model (CIM)
- Web browser

The optional IBM Integrated Management Module Advanced Upgrade is required to enable the remote presence and blue-screen capture features. The remote presence feature provides the following functions:

- Remotely viewing video with graphics resolutions up to 1600x1200 at 75 Hz with up to 23 bits per pixel, regardless of the system state
- Remotely accessing the server using the keyboard and mouse from a remote client
- Mapping the CD or DVD drive, diskette drive, and USB flash drive on a remote client, and mapping ISO and diskette image files as virtual drives that are available for use by the server
- Uploading a diskette image to the IMM memory and mapping it to the server as a virtual drive

The blue-screen capture feature captures the video display contents before the IMM restarts the server when the IMM detects an operating system hang condition. A system administrator can use the blue-screen capture to assist in determining the cause of the hang condition. The following table lists the remote management option.

Table 15. Remote management option

Part number	Description	Maximum quantity supported
90Y3901	IBM Integrated Management Module Advanced Upgrade	1

Supported operating systems

The server supports the following operating systems:

- Microsoft Windows Server 2008 R2
- Microsoft Windows Server 2008, Datacenter x64 Edition
- Microsoft Windows Server 2008, Datacenter x86 Edition
- Microsoft Windows Server 2008, Enterprise x64 Edition
- Microsoft Windows Server 2008, Enterprise x86 Edition
- Microsoft Windows Server 2008, Standard x64 Edition
- Microsoft Windows Server 2008, Standard x86 Edition
- Microsoft Windows Server 2008, Web x64 Edition
- Microsoft Windows Server 2008, Web x86 Edition
- Microsoft Windows Small Business Server 2008 Premium Edition.
- Microsoft Windows Small Business Server 2008 Standard Edition
- Red Hat Enterprise Linux 5 Server with Xen x64 Edition
- Red Hat Enterprise Linux 5 Server x64 Edition
- Red Hat Enterprise Linux 6 Server Edition
- Red Hat Enterprise Linux 6 Server x64 Edition
- SUSE LINUX Enterprise Server 10 for AMD64/EM64T
- SUSE LINUX Enterprise Server 11 for AMD64/EM64T
- SUSE LINUX Enterprise Server 11 for x86
- SUSE LINUX Enterprise Server 11 with Xen for AMD64/EM64T
- VMware vSphere 5

See the IBM ServerProven® website for the latest information about the specific versions and service levels supported and any other prerequisites:

http://www.ibm.com/systems/info/x86servers/serverproven/compat/us/nos/matrix.shtml

Physical and electrical specifications

Dimensions and weight:

- Height: 43 mm (1.7 in)
 Width: 429 mm (16.9 in)
 Depth: 734 mm (28.9 in)
- Weight:
 - Minimum configuration: 12.7 kg (28 lb)Maximum configuration: 15.9 kg (35.1 lb)

Supported environment:

- Air temperature
 - Server on: 5 C to 40 C (41.0 F to 104 F); altitude: 0 to 915 m (3,000 ft) for 60W to 95W processors models.
 - Server on: 10 C to 35 C (50.0 F to 95 F); altitude: 0 to 915 m (3,000 ft) for 115W to 135W processors models.
 - Server off: 5 C to 45 C (41.0 F to 113 F)
 - Shipment: -40 C to +60 C (-40 F to 140 F)
- Humidity
 - For 115W to 130W processors/135W processors models
 - Server on: 20% to 80%, maximum dew point 21 C, maximum rate of change 5 C/hr
 - Server off: 8% to 80%, maximum dew point 27 C
 - For 60W to 95W processors models
 - Server on: 8% to 85%, maximum dew point 24 C, maximum rate of change 5 C/hr
 - Server off: 8% to 80%, maximum dew point 27 C
- Electrical
 - Models with 750 W power supplies:
 - 100 to 127 (nominal) V ac; 50 Hz or 60 Hz; 8.9 A
 - 200 to 240 (nominal) V ac; 50 Hz or 60 Hz; 4.5 A
 - Input kilovolt-amperes (kVA) (approximately):
 - Minimum configuration: 0.14 kVA
 - Maximum configuration: 0.9 kVA
 - Models with 550 W power supplies:
 - 100 to 127 (nominal) V ac; 50 Hz or 60 Hz; 6.5 A
 - 200 to 240 (nominal) V ac; 50 Hz or 60 Hz; 3.3 A
 - Input kilovolt-amperes (kVA) (approximately):
 - Minimum configuration: 0.12 kVA
 - Maximum configuration: 0.66 kVA
- BTU output
 - Minimum configuration: 406 Btu/hr (119 watts)
 - Maximum configuration: 2900 Btu/hr (850 watts)
- Noise level
 - 6.5 bels (operating)
 - 6.3 bels (idle)

Warranty options

The IBM System x3550 M4 has a three-year onsite warranty with 9x5/next business day terms. IBM offers the warranty service upgrades through IBM ServicePacs, discussed in this section. The IBM ServicePac is a series of prepackaged warranty maintenance upgrades and post-warranty maintenance agreements with a well-defined scope of services, including service hours, response time, term of service, and service agreement terms and conditions.

IBM ServicePac offerings are country-specific, that is, each country might have its own service types, service levels, response times, and terms and conditions. Not all covered types of ServicePacs might be available in a particular country. For more information about IBM ServicePac offerings available in your country, visit the IBM ServicePac Product Selector at:

https://www-304.ibm.com/sales/gss/download/spst/servicepac

The following table explains warranty service definitions in more detail.

Table 16. Warranty service definitions

Term	Description
IBM onsite repair (IOR)	A service technician will come to the server's location for equipment repair.
24x7x2 hour	A service technician is scheduled to arrive at your client's location within two hours after remote problem determination is completed. We provide service around the clock, every day, including IBM holidays.
24x7x4 hour	A service technician is scheduled to arrive at your client's location within four hours after remote problem determination is completed. We provide service around the clock, every day, including IBM holidays.
9x5x4 hour	A service technician is scheduled to arrive at your client's location within four business hours after remote problem determination is completed. We provide service from 8:00 a.m. to 5:00 p.m. in the client's local time zone, Monday through Friday, excluding IBM holidays. If after 1:00 p.m. it is determined that onsite service is required, the client can expect the service technician to arrive the morning of the following business day. For noncritical service requests, a service technician will arrive by the end of the following business day.
9x5 next business day	A service technician is scheduled to arrive at your client's location on the business day after we receive your call, following remote problem determination. We provide service from 8:00 a.m. to 5:00 p.m. in the client's local time zone, Monday through Friday, excluding IBM holidays.

In general, the types of IBM ServicePacs are as follows:

- Warranty and maintenance service upgrades
 - One, two, three, four, or five years of 9x5 or 24x7 service coverage
 - Onsite repair from next business day to 4 or 2 hours
 - One or two years of warranty extension
- Remote technical support services
 - One or three years with 24x7 coverage (severity 1) or 9x5/next business day for all severities
 - Installation and startup support for System x servers
 - Remote technical support for System x servers
 - Software support Support Line
 - Microsoft or Linux software
 - VMware
 - IBM Director

Regulatory compliance

The server conforms to the following standards:

- FCC Verified to comply with Part 15 of the FCC Rules, Class A
- Canada ICES-003, issue 4, Class A
- UL/IEC 60950-1
- CSA C22.2 No. 60950-1
- NOM-019
- Argentina IEC60950-1
- Japan VCCI, Class A
- Australia/New Zealand AS/NZS CISPR 22, Class A
- IEC 60950-1(CB Certificate and CB Test Report)
- China CCC (GB4943), GB9254 Class A, GB17625.1
- Taiwan BSMI CNS13438, Class A; CNS14336-1
- Korea KN22, Class A; KN24
- Russia/GOST ME01, IEC-60950-1, GOST R 51318.22, GOST R 51318.24, GOST R 51317.3.2, GOST R 51317.3.3
- IEC 60950-1 (CB Certificate and CB Test Report)
- CE Mark (EN55022 Class A, EN60950-1, EN55024, EN61000-3-2, EN61000-3-3)
- CISPR 22, Class A
- TUV-GS (EN60950-1 /IEC60950-1,EK1-ITB2000)

External disk storage expansion

Currently, the x3550 M4 does not support external storage expansion units such as the EXP3000. It can, however, be attached to supported external storage systems such as the DS3500 series, using the supported HBAs listed in Table 12.

External disk storage systems

Table 17 lists the external storage systems that are supported by x3550 M4 and can be ordered through System x sales channel. The server may support other IBM disk systems that are not listed in this table. Refer to IBM System Storage Interoperability Center for further information.

Table 17. External disk storage systems

Part number	Description
1746A2D	IBM System Storage DS3512 Express Dual Controller Storage System
1746A2S	IBM System Storage DS3512 Express Single Controller Storage System
1746A4D	IBM System Storage DS3524 Express Dual Controller Storage System
1746A4S	IBM System Storage DS3524 Express Single Controller Storage System
181494H	IBM System Storage DS3950 Model 94
181498H	IBM System Storage DS3950 Model 98
181492H	IBM System Storage EXP395 Expansion Unit
1746A2E	IBM System Storage EXP3512 Express Storage™ Expansion Unit
1746A4E	IBM System Storage EXP3524 Express Storage Expansion Unit

External backup units

The server supports the external backup attachment options listed in Table 18.

Table 18. External backup options (Part 1)

Part number	Description		
External tape expa	External tape expansion enclosures for internal tape drives		
87651UX	1U Tape Drive Enclosure		
8767HHX	Half High Tape Drive Enclosure		
87651NX	1U Tape Drive Enclosure (with Nema 5-15P LineCord)		
8767HNX	Half High Tape Drive Enclosure (with Nema 5-15P LineCord)		
Tape enclosure ada	apters (with cables)		
44E8869	USB Enclosure Adapter Kit		
40K2599	SAS Enclosure Adapter Kit		
Internal backup driv	ves supported by external tape enclosures		
46C5364	IBM RDX Removable Hard Disk Storage System - Internal USB 160 GB Bundle		
46C5387	IBM RDX Removable Hard Disk Storage System - Internal USB 320 GB Bundle		
46C5388	IBM RDX Removable Hard Disk Storage System - Internal USB 500 GB Bundle		
46C5399	IBM DDS Generation 5 USB Tape Drive		
39M5636	IBM DDS Generation 6 USB Tape Drive		
43W8478	IBM Half High LTO Gen 3 SAS Tape Drive		
44E8895	IBM Half High LTO Gen 4 SAS Tape Drive		
49Y9898	IBM Half High LTO Gen 5 Internal SAS Tape Drive		

Table 18. External backup options (Part 2)

Description		
External backup units*		
IBM RDX Removable Hard Disk Storage System - External USB 160 GB Bundle		
IBM RDX Removable Hard Disk Storage System - External USB 320 GB Bundle		
IBM RDX Removable Hard Disk Storage System - External USB 500 GB Bundle		
IBM Half High LTO Gen 3 External SAS Tape Drive (with US line cord)		
IBM Half High LTO Gen 4 External SAS Tape Drive (with US line cord)		
IBM Half High LTO Gen 5 External SAS Tape Drive (with US line cord)		
IBM Half High LTO Gen 3 External SAS Tape Drive (without line cord)		
IBM Half High LTO Gen 4 External SAS Tape Drive (without line cord)		
IBM Half High LTO Gen 5 External SAS Tape Drive (without line cord)		
System Storage TS2230 Tape Drive Express Model H3V		
System Storage TS2240 Tape Drive Express Model H4V		
System Storage TS2250 Tape Drive Express Model H5S		
System Storage TS2350 Tape Drive Express Model S53		
TS2900 Tape Library with LTO4 HH SAS drive & rack mount kit		
TS2900 Tape Library with LTO5 HH SAS drive & rack mount kit		
TS3100 Tape Library Model L2U Driveless		
TS3200 Tape Library Model L4U Driveless		
LTO Ultrium 5 Fibre Channel Drive		
LTO Ultrium 5 SAS Drive Sled		
LTO Ultrium 5 Half High Fibre Drive Sled		
LTO Ultrium 5 Half High SAS Drive Sled		
LTO Ultrium 4 Half High Fibre Channel Drive Sled		
LTO Ultrium 4 Half High SAS DriveV2 Sled		
LTO Ultrium 3 Half High SAS DriveV2 Sled		

^{*} Note: The external tape drives listed can be ordered through the IBM System x sales channel. The server may support other IBM tape drives that are not listed in this table. Refer to the IBM System Storage Interoperability Center for further information.

[†] Note: These part numbers are the tape drives options for 35732UL and 35734UL.

Top-of-rack Ethernet switches

The server supports the top-of-rack Ethernet switches from IBM System Networking listed in the following table.

Table 19. IBM System Networking - Top-of-rack switches

Part number	Description	
IBM System Networking - 1 Gb top-of-rack switches		
0446013	IBM System Networking RackSwitch G8000R	
7309CFC	IBM System Networking RackSwitch G8000F	
7309CD8	IBM System Networking RackSwitch G8000DC	
7309G52	IBM System Networking RackSwitch G8052R	
730952F	IBM System Networking RackSwitch G8052F	
427348E	IBM Ethernet Switch J48E	
6630010	Juniper Networks EX2200 24 Port	
6630011	Juniper Networks EX2200 24 Port with PoE	
6630012	Juniper Networks EX2200 48 Port	
6630013	Juniper Networks EX2200 48 Port with PoE	
IBM System Netwo	orking - 10 Gb top-of-rack switches	
0446017	IBM System Networking RackSwitch G8124R	
7309BF9	IBM System Networking RackSwitch G8124F	
7309BD5	IBM System Networking RackSwitch G8124DC	
7309BR6	IBM System Networking RackSwitch G8124ER	
7309BF7	IBM System Networking RackSwitch G8124EF	
7309G64	IBM System Networking RackSwitch G8264R	
730964F	IBM System Networking RackSwitch G8264F	
7309CR9	IBM System Networking RackSwitch G8264TR	
7309CF9	IBM System Networking RackSwitch G8264TF	
0719410	Juniper Networks EX4500 - Front to Back Airflow	
0719420	Juniper Networks EX4500 - Back to Front Airflow	
IBM System Netwo	orking - 40 Gb top-of-rack switches	
8036ARX	IBM System Networking RackSwitch G8316R	
8036AFX	IBM System Networking RackSwitch G8316F	

Uninterruptible power supply units

The server supports attachments to the uninterruptible power supply (UPS) units listed in the following table.

Table 20. Uninterruptible power supply units

Part number	Description	
Rack-mounted UPS	Rack-mounted UPS	
21304RX	IBM UPS 10000XHV	
53951AX	IBM 1500VA LCD 2U Rack UPS (100V/120V)	
53951KX	IBM 1500VA LCD 2U Rack UPS (230V)	
53952AX	IBM 2200VA LCD 2U Rack UPS (100V/120V)	
53952KX	IBM 2200VA LCD 2U Rack UPS (230V)	
53953AX	IBM 3000VA LCD 3U Rack UPS (100 V/120 V)	
53953JX	IBM 3000VA LCD 3U Rack UPS (200 V/208 V)	
53956AX	IBM 6000VA LCD 4U Rack UPS (200 V/208 V)	
53956KX	IBM 6000VA LCD 4U Rack UPS (230 V)	
53959KX	IBM 11000VA LCD 5U Rack UPS (200V/208V/230V)	

For more information, see the following at-a-glance guides:

- IBM 3000VA LCD 3U Rack Uninterruptible Power Supply for IBM System x at-a-glance guide http://www.redbooks.ibm.com/abstracts/tips0782.html?Open
- *IBM 6000VA LCD 4U Rack UPS* at-a-glance guide http://www.redbooks.ibm.com/abstracts/tips0793.html?Open

Power distribution units

The server supports attachments to the power distribution units (PDUs) listed in the following table.

Table 21. Power distribution units (part 1)

Part number	Description		
Switched and Monitored PDUs			
46M4002	IBM 1U 9 C19/3 C13 Active Energy Manager DPI® PDU		
46M4003	IBM 1U 9 C19/3 C13 Active Energy Manager 60A 3 Phase PDU		
46M4004	IBM 1U 12 C13 Active Energy Manager DPI PDU		
46M4005	IBM 1U 12 C13 Active Energy Manager 60A 3 Phase PDU		
46M4167	IBM 1U 9 C19/3 C13 Switched and Monitored 30A 3 Phase PDU		
46M4116	IBM 0U 24 C13 Switched and Monitored 30A PDU		
46M4119	IBM 0U 24 C13 Switched and Monitored 32A PDU		
46M4134	IBM 0U 12 C19/12 C13 Switched and Monitored 50A 3 Phase PDU		
46M4137	IBM 0U 12 C19/12 C13 Switched and Monitored 32A 3 Phase PDU		
Enterprise PDUs			
71762MX	IBM Ultra Density Enterprise PDU C19 PDU+ (WW)		
71762NX	IBM Ultra Density Enterprise PDU C19 PDU (WW)		
71763MU	IBM Ultra Density Enterprise PDU C19 3 Phase 60A PDU+ (NA)		
71763NU	IBM Ultra Density Enterprise PDU C19 3 Phase 60A PDU (NA)		
39M2816	IBM DPI C13 Enterprise PDU without linecord		
39Y8923	DPI 60A Three Phase C19 Enterprise PDU with IEC309 3P+G (208 V) fixed line cord		
39Y8941	DPI Single Phase C13 Enterprise PDU without line cord		
39Y8948	DPI Single Phase C19 Enterprise PDU without line cord		
Front-end PDUs	Front-end PDUs		
39Y8934	DPI 32 amp/250 V Front-end PDU with IEC 309 2P+Gnd connector		
39Y8935	DPI 63amp/250 V Front-end PDU with IEC 309 2P+Gnd connector		
39Y8938	30 amp/125 V Front-end PDU with NEMA L5-30P connector		
39Y8939	30 amp/250 V Front-end PDU with NEMA L6-30P connector		
39Y8940	60 amp/250 V Front-end PDU with IEC 309 60A 2P+N+Gnd connector		

Table 21. Power distribution units (part 2)

Part number	Description		
Universal PDUs	Universal PDUs		
39Y8951	DPI Universal Rack PDU with US LV and HV line cords		
39Y8952	DPI Universal Rack PDU with CEE7-VII Europe LC		
39Y8953	DPI Universal Rack PDU with Denmark LC		
39Y8954	DPI Universal Rack PDU with Israel LC		
39Y8955	DPI Universal Rack PDU with Italy LC		
39Y8956	DPI Universal Rack PDU with South Africa LC		
39Y8957	DPI Universal Rack PDU with UK LC		
39Y8958	DPI Universal Rack PDU with AS/NZ LC		
39Y8959	DPI Universal Rack PDU with China LC		
39Y8962	DPI Universal Rack PDU (Argentina)		
39Y8960	DPI Universal Rack PDU (Brazil)		
39Y8961	DPI Universal Rack PDU (India)		
0U Basic PDUs			
46M4122	IBM 0U 24 C13 16A 3 Phase PDU		
46M4125	IBM 0U 24 C13 30A 3 Phase PDU		
46M4128	IBM 0U 24 C13 30A PDU		
46M4131	IBM 0U 24 C13 32A PDU		
46M4140	IBM 0U 12 C19/12 C13 60A 3 Phase PDU		
46M4143	IBM 0U 12 C19/12 C13 32A 3 Phase PDU		

For more information, see the *IBM 1U Switched and Monitored Power Distribution Units* at-a-glance guide at: http://www.redbooks.ibm.com/abstracts/tips0775.html?Open

Rack cabinets

The server supports the rack cabinets listed in the following table.

Table 22. Rack cabinets

Part number	Description
201886X	IBM 11U Office Enablement Kit
93072PX	IBM 25U Static S2 Standard Rack
93072RX	IBM 25U Standard Rack
93074RX	IBM 42U Standard Rack
93074XX	IBM 42U Standard Rack Extension
93084EX	IBM 42U Enterprise Expansion Rack
93084PX	IBM 42U Enterprise Rack
93604EX	IBM 42U 1200 mm Deep Dynamic Expansion Rack
93604PX	IBM 42U 1200 mm Deep Dynamic Rack
93614EX	IBM 42U 1200 mm Deep Static Expansion Rack
93614PX	IBM 42U 1200 mm Deep Static Rack
93624EX	IBM 47U 1200 mm Deep Static Expansion Rack
93624PX	IBM 47U 1200 mm Deep Static Rack
99564RX	IBM S2 42U Dynamic Standard Rack
99564XX	IBM S2 42U Dynamic Standard Expansion Rack

Rack options

The server supports the rack console switches and monitor kits listed in the following table.

Table 23. Rack options

Table 20. Nack options		
Part number	Description	
Monitor kits and keyboard trays		
172317X	1U 17in Flat Panel Console Kit	
172319X	1U 19in Flat Panel Console Kit	
Console switches		
1754D2X	IBM Global 4x2x32 Console Manager (GCM32)	
1754D1X	IBM Global 2x2x16 Console Manager (GCM16)	
1754A2X	IBM Local 2x16 Console Manager (LCM16)	
1754A1X	IBM Local 1x8 Console Manager (LCM8)	
Console cables		
43V6147	IBM Single Cable USB Conversion Option (UCO)	
39M2895	IBM USB Conversion Option (4 Pack UCO)	
39M2897	IBM Long KVM Conversion Option (4 Pack Long KCO)	
46M5383	IBM Virtual Media Conversion Option Gen2 (VCO2)	
46M5382	IBM Serial Conversion Option (SCO)	

For more information, see the following IBM Redbooks publications at-a-glance guides:

- IBM 1754 LCM8 and LCM16 Local Console Managers at-a-glance guide http://www.redbooks.ibm.com/abstracts/tips0788.html?Open
- IBM GCM16 and GCM32 Global Console Managers at-a-glance guide http://www.redbooks.ibm.com/abstracts/tips0772.html?Open
- IBM 1U 17-inch and 19-inch Flat Panel Console Kits at-a-glance guide http://www.redbooks.ibm.com/abstracts/tips0731.html?Open

Related publications and links

For more information see these resources:

- IBM System x3550 M4 product page http://www.ibm.com/systems/x/hardware/rack/x3550m4/index.html
- IBM System x 3550 M4 Installation and User's Guide http://ibm.com/support
- IBM System x 3550 M4 Problem Determination and Service Guide http://ibm.com/support
- ServerProven hardware compatibility page for the x3550 M4 http://www.ibm.com/systems/info/x86servers/serverproven/compat/us/xseries/7914.html
- IBM Redbooks Product Guides for IBM System x servers and options http://www.redbooks.ibm.com/portals/systemx?Open&page=pgbycat
- IBM System x DDR3 Memory Configurator http://www.ibm.com/systems/x/hardware/ddr3config/
- Configuration and Option Guide http://www.ibm.com/systems/xbc/cog/
- xRef IBM System x Reference Sheets http://www.redbooks.ibm.com/xref
- IBM System x Support Portal http://ibm.com/support/entry/portal/ http://ibm.com/support/entry/portal/Downloads/Hardware/Systems/System_x/System_x3550_M4
- IBM System Storage Interoperation Center http://www.ibm.com/systems/support/storage/ssic

Notices

This information was developed for products and services offered in the U.S.A.

IBM may not offer the products, services, or features discussed in this document in other countries. Consult your local IBM representative for information on the products and services currently available in your area. Any reference to an IBM product, program, or service is not intended to state or imply that only that IBM product, program, or service may be used. Any functionally equivalent product, program, or service that does not infringe any IBM intellectual property right may be used instead. However, it is the user's responsibility to evaluate and verify the operation of any non-IBM product, program, or service. IBM may have patents or pending patent applications covering subject matter described in this document. The furnishing of this document does not give you any license to these patents. You can send license inquiries, in writing, to:

IBM Director of Licensing, IBM Corporation, North Castle Drive, Armonk, NY 10504-1785 U.S.A.

The following paragraph does not apply to the United Kingdom or any other country where such provisions are inconsistent with local law: INTERNATIONAL BUSINESS MACHINES CORPORATION PROVIDES THIS PUBLICATION "AS IS" WITHOUT WARRANTY OF ANY KIND, EITHER EXPRESS OR IMPLIED, INCLUDING, BUT NOT LIMITED TO, THE IMPLIED WARRANTIES OF NON-INFRINGEMENT, MERCHANTABILITY OR FITNESS FOR A PARTICULAR PURPOSE. Some states do not allow disclaimer of express or implied warranties in certain transactions, therefore, this statement may not apply to you. This information could include technical inaccuracies or typographical errors. Changes are periodically made to the information herein; these changes will be incorporated in new editions of the publication. IBM may make improvements and/or changes in the product(s) and/or the program(s) described in this publication at any time without notice.

Any references in this information to non-IBM Web sites are provided for convenience only and do not in any manner serve as an endorsement of those Web sites. The materials at those Web sites are not part of the materials for this IBM product and use of those Web sites is at your own risk.IBM may use or distribute any of the information you supply in any way it believes appropriate without incurring any obligation to you. Information concerning non-IBM products was obtained from the suppliers of those products, their published announcements or other publicly available sources. IBM has not tested those products and cannot confirm the accuracy of performance, compatibility or any other claims related to non-IBM products. Questions on the capabilities of non-IBM products should be addressed to the suppliers of those products. This information contains examples of data and reports used in daily business operations. To illustrate them as completely as possible, the examples include the names of individuals, companies, brands, and products. All of these names are fictitious and any similarity to the names and addresses used by an actual business enterprise is entirely coincidental.

Any performance data contained herein was determined in a controlled environment. Therefore, the results obtained in other operating environments may vary significantly. Some measurements may have been made on development-level systems and there is no guarantee that these measurements will be the same on generally available systems. Furthermore, some measurement may have been estimated through extrapolation. Actual results may vary. Users of this document should verify the applicable data for their specific environment.

COPYRIGHT LICENSE:

This information contains sample application programs in source language, which illustrate programming techniques on various operating platforms. You may copy, modify, and distribute these sample programs in any form without payment to IBM, for the purposes of developing, using, marketing or distributing application programs conforming to the application programming interface for the operating platform for which the sample programs are written. These examples have not been thoroughly tested under all conditions. IBM, therefore, cannot guarantee or imply reliability, serviceability, or function of these programs.

© Copyright International Business Machines Corporation 2012. All rights reserved. Note to U.S. Government Users Restricted Rights -- Use, duplication or disclosure restricted by GSA ADP Schedule Contract with IBM Corp.

This document was created or updated on March 1, 2012.

Send us your comments in one of the following ways:

• Use the online **Contact us** review form found at:

ibm.com/redbooks

Send your comments in an e-mail to:

redbook@us.ibm.com

Mail your comments to:

IBM Corporation, International Technical Support Organization

Dept. HYTD Mail Station P099

2455 South Road

Poughkeepsie, NY 12601-5400 U.S.A.

This document is available online at http://www.ibm.com/redbooks/abstracts/tips0851.html.

Trademarks

System x®

IBM, the IBM logo, and ibm.com are trademarks or registered trademarks of International Business Machines Corporation in the United States, other countries, or both. These and other IBM trademarked terms are marked on their first occurrence in this information with the appropriate symbol (® or ™), indicating US registered or common law trademarks owned by IBM at the time this information was published. Such trademarks may also be registered or common law trademarks in other countries. A current list of IBM trademarks is available on the Web at http://www.ibm.com/legal/copytrade.shtml

The following terms are trademarks of the International Business Machines Corporation in the United States, other countries, or both:

BladeCenter®
Calibrated Vectored Cooling™
Express Storage™
IBM Systems Director Active Energy Manager™
IBM®
Redbooks®
Redbooks (logo)®
ServerProven®
ServicePac®
System Storage®

The following terms are trademarks of other companies:

Intel Xeon, Intel, Intel logo, Intel Inside logo, and Intel Centrino logo are trademarks or registered trademarks of Intel Corporation or its subsidiaries in the United States and other countries.

LTO, Ultrium, the LTO Logo and the Ultrium logo are trademarks of HP, IBM Corp. and Quantum in the U.S. and other countries.

Microsoft, Windows, and the Windows logo are trademarks of Microsoft Corporation in the United States, other countries, or both.

Java and all Java-based trademarks are trademarks of Sun Microsystems, Inc. in the United States, other countries, or both.

Linux is a trademark of Linus Torvalds in the United States, other countries, or both.

Other company, product, or service names may be trademarks or service marks of others.