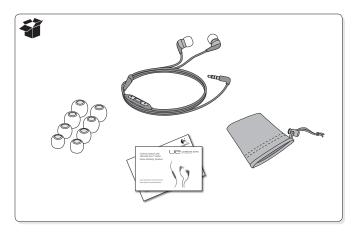
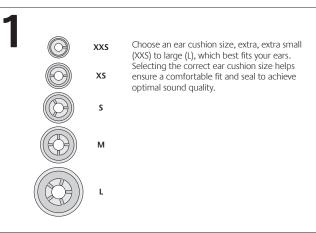
# Getting started with Ultimate Ears™ 200vi Noise-Isolating Headset

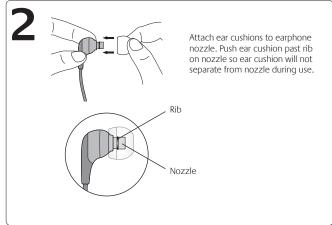





www.facebook.com/ultimateears www.twitter.com/ultimateears









### www.logitech.com

© 2011 Logitech. All rights reserved. Logitech the Logitech logo, and other Logitech marks are owned by Logitech and may be registered. All other trademarks are the property of their respective owners. Logitech assumes no responsibility for any errors that may appear in this manual. Information contained herein is subject to change without notice.

iPod is a trademark of Apple Inc., registered in the U.S. and other countries. iPhone is a trademark of Apple Inc., registered in the U.S. and other countries. "Works with iPhone" means that an electronic accessory has been designed to connect specifically to iPhone and has been certified by the developer to meet Apple performance standards.

"Made for iPod" means that an electronic accessory has been designed to connect specifically to iPod and has been certified by the developer to meet Apple performance standards.

Apple is not responsible for the operation of this device or its compliance with safety and regulatory standards.

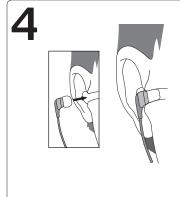
The Trademark BlackBerry is owned by Research In Motion Limited and is registered in the United States and may be pending or registered in other countries.

All other trademarks are the property of their respective owners.

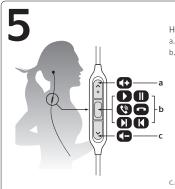




Hearing and Health is Critical!
Please review the safety guidelines in the Important Information
Document.



Gently insert earphone into your ear for a good seal: **R** for right ear; **L** for left. Never remove an earphone from your ear by pulling on its cable.



Headset controls are within easy reach:

- a. Click, or press and hold, for volume up.
- b. Media controls:
  - One click: Play/pause (audio source)
  - One click: Call answer/hang up (cell phone)
  - Double click: next track (audio source)
  - Triple click: previous track (audio source)
  - Refer to the compatibility section for supported devices.
- c. Click, or press and hold, for volume down.



Store by wrapping cable around fingers; place earphones inside protective pouch. To clean, remove cushion and wipe with a clean cloth.



# What do you think?

Please take a minute to tell us.

Thank you for purchasing our product.

www.logitech.com/ithink



www.logitech.com/support

United States +1 646-454-3200

## Compatibility

- Audio is supported by all iPod<sup>®</sup>, iPhone<sup>®</sup>, and BlackBerry<sup>®</sup> devices.
- The remote and mic are supported only by iPod nano (4th and 5th generation), iPod classic (120GB, 160GB only), iPod touch (2nd and 3rd generation), iPhone 3GS, iPhone 4 and iPad. The remote is supported by iPod shuffle (3rd generation). Audio is supported by all iPod and iPhone models. Requires latest iPod software.
- The remote is supported by iPod shuffle® (3rd generation). Requires latest iPod software.
- VoiceOver is supported by iPod nano (5th generation) and iPod shuffle (3rd generation).
- · Voice Control is supported by iPhone 3GS and iPod touch (Late 2009).
- Volume control functionality is not available with BlackBerry devices.

#### Troubleshooting

- No sound/weak sound ensure that the 3.5 mm headset connector is fully seated into the headphone jack on your iPod, MP3 player, cell phone, laptop, or gaming device. Check the volume setting in your media application. For laptops running Windows® or Mac® OS, make the headset the default audio device. (See operating system documentation for more information.)
- Weak bass check ear cushion seal; try another ear cushion size.
- Detached ear cushions firmly attach ear cushions to earphone nozzle. See step 2 on reverse side.
- Diminished sound quality remove ear cushions, check for blockage in nozzle, and wipe with a clean cloth.
- Missing ear cushions go to www.logitech.com for replacements.

Product information: www.logitech.com

**Support:** www.logitech.com/support (see phone numbers in this document)

Product registration: www.logitech.com/register

**Protect your hearing:** Read safety guidelines in *Important Information Document*