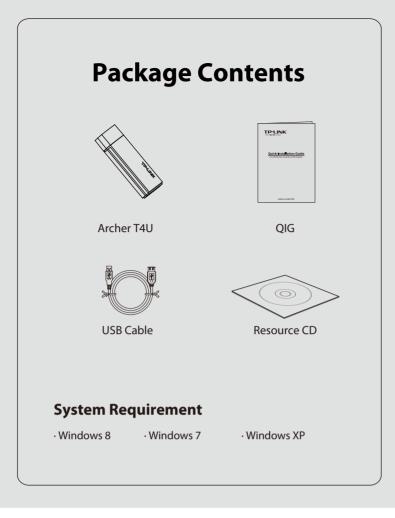


## **Quick Installation Guide**

AC1200 Wireless Dual Band USB Adapter

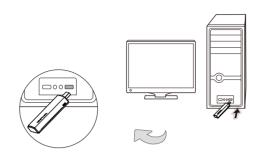
 ${\color{red}\mathsf{MODEL}\,\mathsf{NO}}.\,\, \boldsymbol{Archer\,\mathsf{T4U}}$ 





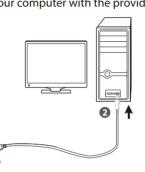
## **Method One**

Plug the adapter into your computer's USB port directly.



## **Method Two**

Connect the adapter and your computer with the provided USB cable.



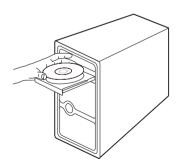
You may see the **Found New Hardware Wizard** after the adapter has been inserted. Please click **Cancel**.





# **Software Installation** (The installation procedures in Windows 8/7/ Vista/ XP are similar. Here we use the procedure in Windows 7 as an example.)

Insert the TP-LINK Resource CD into the CD-ROM drive.



Find the model Archer T4U and select Install Driver and Utility.



The **InstallShield Wizard** window will appear. Click **Next** to continue.



Select Install TP-LINK Wireless Configuration
Utility and Driver and then click Next.



Click **Change** to specify the destination location or you can leave it default. Click **Next** to continue.



6 Click **Install** to install the driver and utility for your adapter.



7 The installation process may take 1~2 minutes.



The following screen will then appear. Click **Finish** to complete the setup.



Connect to Network (You can skip to Appendix: Connect to Wireless Router by WPS to quickly connect to a network if your Wireless Router or Access Point features WPS or QSS function.)

After installation, the configuration page will pop up on your desktop.





The icon will appear on your desktop. Double-clicking on the icon can start the utility.

Click **Network** in the tools section to display a list of available wireless networks. Highlight the target network name (e.g. TP-LINK Network1) and then click Connect to build a connection





Here we only choose a wireless network with the security type of WPA/WPA2-Personal as an example to elaborate the following steps.

If you want to know more about the connection to a wireless network with the security type of WPA/WPA2-Enterprise, please refer to the User Guide on the resource CD included.

If the network is unsecured, you will directly connect to it. If it is secured (with WPA/WPA2-Personal), there are two ways

### **Method One:**

Input the password into the Security Key field and then click

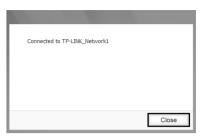


### **Method Two:**

Without entering a key, push the WPS or QSS button on your Router as hinted "You can also connect by pushing the button on the router". Then click OK to continue.



The following screen indicates successful connectivity. Click **Close** to enjoy the Internet.



To view more information about the network connected. click **Status** in the tools section.



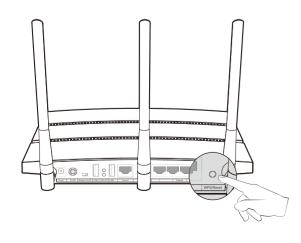
## **Appendix: Connect to Wireless Router by WPS**

If your wireless Router features the WPS or QSS function, you can also set up a wireless connection in this way.



For more configuration methods of WPS, please refer to the User Guide on the Resource CD.

Push the **WPS/Reset** button for 2~3 seconds on the Router. (Here we use Wireless Router TL-WDR4900 as an example.)



Press and hold the WPS button on the adapter for 2~3 seconds until Figure 2 appears.

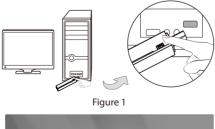




Figure 2

Wait for the connection process to complete. The following screen indicates successful connectivity. Click **OK** to finish the WPS connection.



## **Technical Support**

- For more troubleshooting help, go to www.tp-link.com/en/support/faq
- To download the latest Firmware, Driver, Utility and User Guide, go to http://www.tp-link.com/en/support/download/
- For all other technical support, please contact us by using the following details:

Tel: +86 755 2650 4400 Fee: Depending on rate of different carriers,

E-mail: support@tp-link.com Service time: 24hrs, 7 days a week

Tet: +65 6284 0493 Fee: Depending on rate of different carriers. E-mail: support.sg@tp-link.com Service time: 24hrs, 7 days a week

Tel: +44 (0) 845 147 0017 Tee: Landline: 1p-10-15p/min, depending on the time of day. Mobile: 15p-40p/min, depending on your mobile network.

E-mail: support.ul@itp-link.com
Service time: 24hrs, 7days a week

USA/ Canada Toll Free: +1 866 225 8139 E-mail: support.usa@tp-link.com(USA) support.usa@tp-link.com(Canada) Service time: 24hrs, 7days a week

Malaysia Toll Free: 1300 88 875 465 -mail: support.my@tp-link.com ervice time: 24hrs, 7days a week

Tel: 0 800 505 508

Fee: Free for Landline; Mobile: Depending on rate of different carriers

E-mail: support.ua@tp-link.com

Service time: Monday to Friday 10:00 to 22:00

Tel: +39 023 051 9020 Tet: +39 023 051 9020
Fee: Depending on rate of different carriers.
E-mail: support.it@tp-link.com
Service time: Monday to Friday,
09:00 to 13:00; 14:00 to 18:00 Germany / Austria **Tel:** +49 1805 875 465 (German Service)

+43 820 820 360 +43 820 820 360
Fee: Landline from Germany: 0.14EUR/min.
Landline from Austria: 0.20EUR/min.
E-mail: support.de@tp-link.com
Service Time: Monday to Friday, 09:00 to
12:30 and 13:30 to 18:00. GMT+1 or GMT+2
(DST in Germany)
\* Except bank holidays in Hesse

support.nz@tp-link.com (New Zealand)
Service time: 24hrs, 7 days a week Tel: 0850 72 444 88 (Turkish Service)
Fee: Depending on rate of different carriers.
E-mail: support.tr@tp-link.com
Service time: 9:00 to 21:00, 7days a week Tel: +41 (0) 848 800 998 (German Service)
E-mail: support.ch@tp-link.com
Fee: 4-8 Rp/min, depending on rate of different time **Service time:** Monday to Friday, 09:00 to 12:30 and 13:30 to 18:00. GMT+ 1 or GMT+ 2 (DST) Brazil
Toll Free: 0800 608 9799 (Portuguese Service) E-mail: suporte.br@tp-link.com
Service time: Monday to Friday, 9:00 to 20:00;
Saturday, 9:00 to 15:00 Tel: +48 (0) 801 080 618 1et: +48 (0) 801 080 618 +48 223 606 363 (if calls from mobile phone) Fee: Depending on rate of different carriers. E-mail: support.pleitp-link.com Service time: Monday to Friday 9:00 to 17:00 GMT+1 or GMT+2 (DST) Service time: Monday to Friday, 9:00 to 18:00 \*Except French Bank holidays Indonesia Tel: (+62 )021 6386 1936 Tel: (+62 J021 6386 1936 Fee: Depending on rate of different carriers. E-mail: support.id@tp-link.com Service time: Sunday to Friday, 09:00 to 12:00, 13:00 to 18:00 \*Except public holidays **Russian Federation Tel:** 8 (499) 754 5560 (Moscow NO.) 8 (800) 250 5560 (Toll-free within RF) E-mail: support.ru@tp-link.com Service time: From 9:00 to 21:00 (Moscow time)

Australia / New Zealand
Tel: AU 1300 87 5465 (Depending on 1300 policy.)
NZ 0800 87 5465 (Toll Free)
E-mail: support.au@tp-link.com (Australia)