65HT2U



EXPERIENCE FABULOUS SIGHTS, SOUNDS AND SAVINGS



More for your money

Think you need to break your budget to enjoy blockbuster HD entertainment? Not with Toshiba's 65" class LCDs HDTV. With a design that looks great in any living room, family room or home theater, you'll get more memorable entertainment for you money.

1080p Full HD for True Home Theater Quality

Full HD² provides more pixel resolution than standard HD for incredible image clarity.

ClearFrame™ 120Hz for Clear, Fast Motion

Doubles the normal frame rate to help eliminate motion blur for clearer fast-action sports, action movies and more.

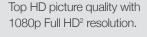
DynaLight® for a better picture

Adding intensity to blacks and selectively reducing the intensity of highlight areas gives the picture a more balanced, true-to-life appearance.

Multiple HD Inputs

Full connectivity with three HDMI^{®3} HD Inputs and an HD PC Input, so the TV can also be used as a PC monitor. (Great for PC gaming!)







Reduces blurring caused by high-speed video and improves picture clarity without impacting brightness or adding flicker.



Dynamic backlight control for deeper blacks and more detail.



Easily connect your PC to your TV for the big screen experience.



Easily connect to your favorite tunes and photos, create slideshows, or listen to your personal playlists with this feature.



Easily connect to highdefinition video and amazingly immersive surround sound in one cable.

65HT2U

SPECIFICATIONS¹



Specifications

- Screen Size: 65"
- Diagonal Screen Size: 64.6"

Panel

- Panel Type: CCFL
- Resolution: 1080P Full HD²
- Refresh Rate: ClearFrame® 120 Hz
- Backlight Control: DynaLight®

Video Chassis

- Picture Mode
- Native ModeTM
- Game Mode

Convenience

• Remote Control: Standard

Audio

• Speaker Output: 20W

Connectivity

- HDMI® with CEC3: 3 Ports
- USB Media
- High Definition PC Input
- 3.5mm PC Audio Out
- ColorStream® Component Video
- Composite


Product and Packaging

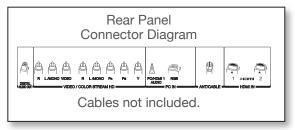
- VESA Mounting Pattern⁴: 400mm x 400mm
- Limited Warranty: 1 Year Parts & Labor
- Product Dimensions & Weights
- With Stand
- Dimensions: 61.28" x 40.81" x 18.00"
- Weight: 101.41 lbs.

- Without Stand
- Dimensions: 61.28" x 37.84" x 4.09"
- Weight: 93.48 lbs.
- In Packaging
- Dimensions: 66.54" x 43.23" x 11.02"
- Weight: 120.15 lbs.
- Power Consumption (On): 360W
- Power Consumption (Stand-By): 0.5W

What's in the box

UPC Code: 022265053218 Country of Origin: Mexico





Remote Control (CT-90325)



^{1.} While every effort has been made at the time of publication to ensure the accuracy of the information provided herein, product specifications, configurations, system/component/options availability are subject to change without notice. 2. 1080p/24 fps encoded content and an HD display capable of accepting a 1080p/24Hz signal required for viewing 1080p/24 fps content. 3. Use of HDMI®-CEC requires an HDMI®-CEC compatible display/peripheral device. Depending on the specifications of your device, some or all HDMI®-CEC functions may not work even if your display/peripheral device is HDMI®-CEC compatible. 4. If you decide to wall mount your Toshiba television, always use a UL Listed wall bracket appropriate for the size and weight of the television. Care should be taken to place or install the display where it cannot be pushed, pulled over, or knocked down.